

Research Article

Comparison of postharvest quality of *Aralia elata* shoot according to packaging methods

Yonghyun Kim[†], Narae Han[†], Hyowon Park, Uk Lee, Hyun Ji Eo*

Special Forest Products Division, National Institute of Forest Science, Suwon 16631, Korea

Abstract In this study, we aimed to evaluate the quality of *Aralia elata* shoots according to different packaging methods during storage at 2° . The highest level of dehydration and wilting incidences were observed in polypropylene containers with polyvinyl chloride wrap (PP+PVC), and these levels continually increased during the entire storage period, compared to other packaging methods. The overall marketability of *A. elata* shoot packaged in polyethylene terephthalate container (PET) and PP with the mineral-coted functional warp (PP+F) constantly declined during storage with a similar level of 38.6 and 36.0% at 15 days in storage, respectively. PP with PET cover packaging (PP+PET) showed the lowest decay and wilting rates during the entire storage, and the wilting score at 10th day was 51.9, 58.0, 51.8% suppressed, as compared to PET, PP+PVC, and PP+F, respectively. Consequently PP+PET packaging effectively decreased the deterioration of *A. elata* and maintained marketability for 10 days of storage at 2°C.



Citation: Kim Y, Han N, Park H, Lee U, Eo HJ. Comparison of postharvest quality of *Aralia elata* shoot according to packaging methods. Korean J Food Preserv, 30(4), 562-572 (2023)

Received: June 26, 2023 Revised: July 18, 2023 Accepted: July 24, 2023

[†]These authors contributed equally to this study.

*Corresponding author Hyun Ji Eo

Tel: +82-31-290-1156 E-mail: eohyunji1030@korea.kr

Copyright © 2023 The Korean Society of Food Preservation. This is an Open Access article distributed under the terms of the Creative Commons Attribution Non-Commercial License (http://creativecommons.org/licens es/by-nc/4.0) which permits unrestricted non-commercial use, distribution, and reproduction in any medium, provided the original work is properly cited. **Keywords** dehydration, polypropylene, polyethylene terephthalate, shelf-life, storability, wilting

1. Introduction

Aralia elata (Araliaceae) is a deciduous thorny shrub widely distributed in China, Japan, Korea, and the United States of America (USA). Because this species is highly tolerant to cold climatic conditions, it is mainly found in the northern regions (Gao et al., 2019; Wei et al., 2020). The young *A. elata* shoot is used as not only a vegetable, but also folk medicine in Korea and Japan (Wei et al., 2020). The plant's new buds and twigs are widely used as vegetable and has innumerable health benefits because of its considerably high contents of crude fiber, polysaccharides, secondary metabolites, and micro-elements known to be beneficial for treating diabetes, gastric ulcer, hepatitis, and rheumatoid arthritis, while providing hepatoprotective and antioxidant effects (Sun et al., 2016; Wang et al., 2018). The consumption of newly sprout vegetables in spring, such as *A. elata* shoots, is increasing with consumer's demand for natural foods; however, the shoot has low storability and a short shelf-life. The major changes during the senescence of *A. elata* include loss in weight and change in color due to

dehydration and chlorophyll degradation, respectively, which consequently results in a reduction in their marketability. Recent studies have analyzed the secondary metabolites in *A. elata* and their bioactivity (Lee and Lee, 2021; Seong, 2021; Wei et al., 2021); however, information is limited on postharvest characteristics of this plant. Thus, there are no proposed methods to overcome their short shelflife and improve their marketability.

Packaging is an inevitable component of food processing and is crucial to preserve food quality, improve food safety, ensure and prolong food freshness, and reduce postharvest waste losses (Opara and Mditshwa, 2013). One of the techniques widely used for packaging vegetables is modified atmosphere packaging (MAP). Harvesting vegetables in modified gaseous atmosphere conditions at low temperatures can protect quality and extend storability by slowing down the chemical and biochemical deteriorative reactions and the growth of microorganisms (Fang and Wakisaka, 2021; Sandhya, 2010). The selection of an appropriate packaging type and material also affects product shelf-life. Polyethylene (PE) is most commonly used for hermetic sealing and to control for fogging in packaging. In addition, polyethylene terephthalate (PET) has the merits of strength, durability, and dimensional stability (Sandhya, 2010). In a previous study, Ben-Yehoshua et al. (1983) reported that PE seal-packed lemons and peppers delayed the deterioration of lemons and peppers during storage by alleviating water stress. Chinese cabbage washed with different sanitizing agents showed different levels of respiration and different odor scores depending on whether it was packaged with PE or PP (Chandra et al., 2012). The freshness of pointed gourd was maintained up to 16 days when MAPpackaged with PP (Sahoo et al., 2015a). However,

a literature review revealed that no attempts have been made to uncover a suitable packaging method to extend the shelf-life of *A. elata*. In this study, we aimed to determine the postharvest characteristics of A. elata shoots during storage, based on varied packaging methods, by monitoring the plant's quality changes and physiological imperfections. This study provides the basic information on the postharvest quality of A. elata, which will be helpful for conducting further studies on postharvest handling and extending the shelf-life of A. elata. Our study can be used to understand and analyze how different packaging affects the shelf-life of A. elata; our objective is to avoid food wastage and shortage, with respect to the storage of similar products.

2. Materials and methods

2.1. Plant materials

For this study, we considered A. elata shoots grown in Sunchang-gun, Jeollabuk-do, Korea (35° 41'E; 127° 14'N) that were harvested on May 10, 2019, from three-year-old trees that had similar levels of vigor. All the A. elata shoots were harvested in the early morning at a practical harvest maturity, and transported to the laboratory. Harvested shoots were chosen based on their uniform size, appearance, and lack of visible defects and were randomly packed in four different types of packaging PET integral containers with pin hole (conventional packaging) (194×122×45, Easepack, Seoul, Korea), polypropylene (PP) containers (190×150×40, Easepack) with PET cover (hereinafter referred to as PP+PET) $(197 \times 150, Easepack)$, PP containers with polyvinyl chloride (PVC) wrap (hereinafter referred to as PP+PVC) (Cook& Lock wrap, Daesung, Icheon, Korea), and PP containers with natural mineral

coated functional (F) warp (hereinafter referred to as PP+F) (HWR 400, Hangreentech, Seoul, Korea). Notable, we stored ten shoots per container (five containers for each packaging) at 2 ± 1 °C for 15 days and analyzed the sample 0, 3, 5, 7, 10, and 15.

2.2. Determination of physiological properties

Physiological properties were investigated according to Han et al. (2019), with slight modifications. The weight loss in individual A. elata shoots was measured using 50 replicates by weighting and expressed as the percentage loss in the initial weight. The moisture content was determined using a moisture analyzer equipped with a 250 W halogen lamp (MS-70, A&D Co., Ltd., Tokyo, Japan). The drying temperature was set at 105°C, and the process was stopped when less than 0.05% solids changed in one minute. The moisture content was expressed as a percentage for five replicates from each packaging. Carbon dioxide (CO_2) and oxygen (O_2) concentrations in containers (packaged with different films) were determined using a gas analyzer (CheckMate 3; Mocon Dansensor, Ringsted, Denmark). The gas concentration in the samples was expressed as percentage for 10 replicates. The firmness of A. elata shoots was analyzed at approximately 2 cm from the cutting surface of the plant, using a texture analyzer (CR-3000EX-S, Sun Scientific Co., Ltd., Tokyo, Japan) equipped with a 5-mm diameter punch probe. The compression speed and penetration depth were 20 mm/min and 10 mm, respectively. The result was measured as the mean maximum peak force, using 50 replicates, and expressed in Newtons (N). The soluble solids content (SSC) was determined in 10 replicates, each with a combined extract from five plant samples. The PR-101 α refractometer (ATAGO Co., Ltd., Tokyo, Japan) was used to assess the SSC in the juice squeezed, and results were presented as percentage.

The color of the A. elata shoots was evaluated using a chromameter (CR400, Konica Minolta Inc., Tokyo, Japan) at the equator region, with two readings per plant for 50 sample replicates. The measurements were displayed in the L* (darknesswhiteness), a* (greenness-redness), and b* (bluenessvellowness) spectrum. C* (chroma) and h* (hue angle) were calculated by using the following equation: C* = $\sqrt{a^{*2}+b^{*2}}$ and h* = arctan (b*/a*) (Karabulut et al., 2007). The marketability of the plant was visually assessed, with respect to the A. elata shoots showing decay symptoms by fungal development molding, of wilting in the 50 replicates. The rate of decay and wilting were measured by counting the number of decay and/or wilting plants; it was expressed as a percentage of total number of plants (n=10) in the packaging. The incidence rate was calculated from the percentage of the damaged portion among the total area of A. elata shoots. The severity of the incidence rate was evaluated as on 5-point scale, and was scored as 0=0%, 1=1-10%, 2=11-25%, 3=26-50%, 4=51-75%, and 5=76-100% in the corresponding affected area. The overall marketability of the plant was calculated as follows: 10-(sum of decay and wilting scores) (Kim et al., 2020).

2.3. Statistical analysis and experimental design

In this study, all experimental data were presented as the mean of the replicates, followed by the standard deviations. Tukey's multiple range test, with the significance probability set at $p\langle 0.05$, was performed using Statistical Package for the Social Science (SPSS) Statistics (version 18.0; SPSS Inc., Chicago, IL, USA). To elucidate the overall response of the postharvest qualities, heatmaps were described using the means and deviations of normalized values obtained from SPSS, and the normalized values were visualized with the color scale system in Microsoft Office Excel (Microsoft Corporation, Redmond, WA, USA). To determine the strength of the relationship between the evaluation indices, Pearson's correlation analysis was performed using SPSS.

3. Results and discussion

3.1. Headspace gaseous composition of A. elata shoots during storage: Compassion of different packaging methods

The in-pack gaseous concentrations of CO_2 and O_2 for *A. elata* shoots stored in different packages are portrayed in Fig. 1. The CO_2 concentration in the PP+PVC and PP+F packaging sharply increased after 3 days of storage, from 0.2% to 2.2% and 1.8%, respectively, and then, gradually decreased to about 1.2% after 7 days in both the PP+PVC and PP+F packaging. PP+PET treatment showed a similar CO_2 pattern to that of PP with wrap packaging; however, the concentration was approximately 50% lower in the PP+PET packaging than that in the PP+PVC and

PP+F packaging. The CO₂ concentration in the PET packaging portrayed minimal changes during entire storage period (approximately 0.2%). The change in O₂ concentration during storage was contrary to that of CO₂ concentration. Sahoo et al. (2015b) obtained similar results regarding the storage of guava in polymeric films. In their study, the CO₂ concentration in the film packs having holes reached a steady state stable level during storage, whereas the intact film packs portrayed an increase in the head space CO₂ gas level.

Respiration control in postharvest ripening processes is a key strategy for reducing deterioration and maintaining marketability (Fang and Wakisaka, 2021). Boerzhijin et al. (2020) reported that low O_2 (2-7%) and high CO_2 (8-10%) concentrations suppressed the respiration rate in kale, decreased ethylene production, and maintained the green color of leafy vegetables during storage. However, the recommended internal atmosphere for the preservation of produce and to avoid anaerobic respiration and CO_2 injury at low O_2 and CO_2 concentrations varied for different vegetables (Fang and Wakisaka, 2021). Therefore, it is important to choose ideal storage conditions that

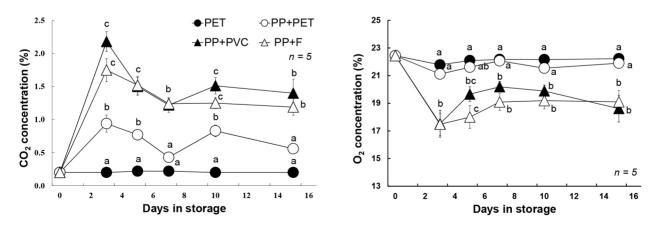


Fig. 1. Evolution of headspace gaseous composition of *A. elata* shoot packaged in PET, PP+PET, PP+PVC, and PP+F during storage at 2°C for 15 days. Values represent the mean±standard errors of replicates (n=5). Different letters indicate significant differences between treatments, calculated using a one-way ANOVA with Tukey's honestly significant difference test (p(0.05).

can reduce the characteristics of A. elata shoots.

3.2. Quality of A. elata shoots during storage: Comparison of different packaging methods

The major factor responsible for the deterioration of *A. elata* shoots during storage was rapid wilting due to dehydration. Therefore, weight loss and water content are the basic indices required to determine the storability *A. elata* shoots. The fresh weight of *A. elata* shoots at harvest was approximately 6.3 g in all packaging. The rate of weight loss gradually increased during storage, regardless of the packaging method, and the highest weight loss was observed in the PP+PVC packaging (to 13.3% of the initial weight after 15 days of storage). The PP+PET packaging exhibited a relatively lower rate of weight loss by the end of the storage period, compared to the other packaging (Fig. 2(A)). In general, a weight loss greater than 5% is considered to cause a noticeable deterioration in vegetable quality by wilting (Holcroft, 2015). Thus, *A. elata* shoots packaged in the PET and PP+PVC packaging were unmarketable after 7 days of storage. A negligible change was observed in the water content in *A. elata* over the initial 10 days of storage: however, after 15 days, the water content decreased by 7.5, 3.0, 2.5, and 0.4% in the PP+PVC, PP+F, PET, and PP+PET packaging, respectively,

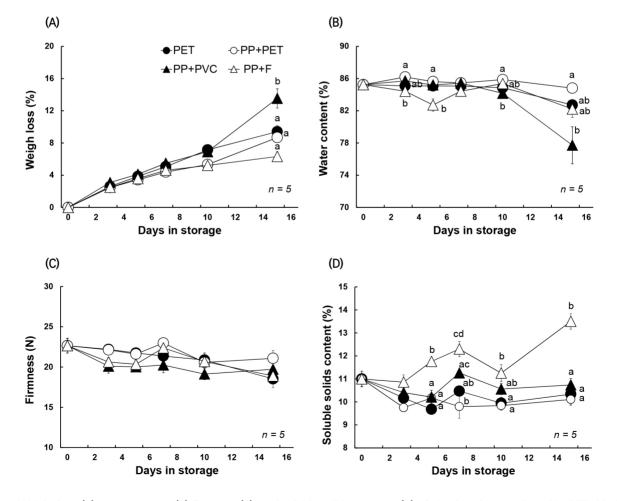


Fig. 2. Weight loss (A), water content (B) firmness (C), and soluble solids contents (D) of *A. elata* shoot packaged in PET, PP+PET, PP+PVC, and PP+F during storage at 2°C for 15 days. Values represent the mean±standard errors of replicates (n=5).

compared to the initial levels (Fig. 2(B)).

A decline in the firmness of the plant is one of the main factors that limit the postharvest quality and shelf-life of vegetables (Barth et al., 1993). During storage, the firmness of A. elata shoots packaged in PP+PET was relatively higher than that packaged in other treatments. It retained its initial level over the initial 7 days of storage (approximately maximum peak force of 22.6 N); after 15 days of storage, the peak force decreased to 21.1 N. The PET and PP+F packaging portrayed a steady decline in the plant firmness during the entire storage period (from 22.7 N at harvest to approximately 18.7 N at the end of storage). The firmness of the plant in the PP+PVC treatment sharply decreased by 11.3% after three days of storage, and was maintained at approximately 19.9 N during the initial 10 days. Subsequently, the firmness rapidly increased to 22.3 N at 15 days, and it was presumed that the plant tissue was tough due to the decrease in water content (Fig. 2(C)).

As observed on day 3, the SSC of *A. elata* packaged in PET, PP+PET, and PP+F slightly decreased, compared to the initial level, and then, it was maintained at approximately 10.2, 9.8, and 10.5%, respectively, during the entire storage period. However, the PP+PVC packaging portrayed an increase in the SSC of the plant during the storage period, which may have been affected by dehydration (Fig. 2(D)). The change in the skin color of *A. elata* shoots, with respect to the packaging method, is presented in Fig. 3. Hunter color values "L" and "a" represents the degree of lightness and greenness to redness, respectively. Lower values of "L", "a", and

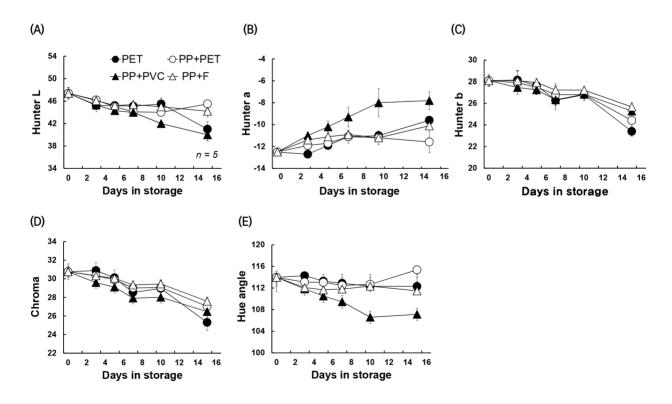


Fig. 3. Change in skin color of *A. elata* shoot packaged in PET, PP+PET, PP+PVC, and PP+F during storage at 2°C for 15 days. The measurements were displayed in hunter color L (A, darkness-whiteness), Hunter a (B, greenness-redness), Hunter b (C, blueness-yellowness), chroma (D), and hue angle (E, 120° green-60° yellow). Values represent the mean±standard errors of replicates (n=5).

hue angle indicate more darkness, greenness, and yellowness of vegetables, respectively, which is mainly affected by chlorophyll degradation and the subsequent exposure of carotenoid pigment (Yamauchi, 2015). Minor change in the "L" and "a" values were observed in the PP+PET packaging during the entire storage period; whereas the PP+ PCV treatment indicated a remarkable decline in the "L" and "a" values, changing from 47.4 and -12.5 at day 0 to 39.8 and -7.1 on day 15, respectively.

A. elata shoots packaged in the PP+PVC packaging indicated a significantly lower hue angle value during the entire storage period, compared to other packaging, and the value was reduced by 6.9% after 15 days of storage (compared to the initial level). A similar change was confirmed by visual observation of the A. elata shoots (Fig. 4). The A. elata shoots packaged in PP+PET significantly retained their green color; however, the shoots in PP+PVC portrayed a dramatic change in color (from green to reddish brown, with dark spots). Because the green color of vegetables is an important index attribute perceived by consumers, we were able to deduce that the PP+PET packaging, which maintained the green color of the A. elata shoot after 15 days, was the most ideal packaging choice for the plant.

3.3. Marketability of A. elata shoots during storage: Comparison of different packaging methods

As the storage duration increased, decay and wilting were visually distinct in A. elata shoots, and the external appearance of the shoots on day 10 of storage is shown in Fig. 4. Decay incidence appeared after 7 days of storage in PP+PCV and PP+F packaging, and after 10 days of storage in PET and PP+PET packaging. Even though the rate of decay incidence increased up to 30% after 15 days of storage, only less than 10% of the damaged portion (score 1) was detected at the end of the storage period, regardless of the packaging method (Fig. 5(A)). The development of decay did not occur significantly during storage; however, the rate of wilting incidence dramatically increased after 3 days of storage in all packaging. The PP+PVC packaging exhibited the highest score in wilting incidence compared to other packaging methods, at 1.2, 1.9, 2.5, 3.0, and 4.1 point on day 3, 5, 7, 10, and 15, respectively. In contrast, the PP+PET packaging significantly delayed shoot wilting, and the wilting scores of the PP+PET packaging on day 10 were 51.9, 58.0, and 51.5% compared to the PET, PP+PVC, and PP+F packaging, respectively (Fig. 5(B)). Compared to other packaging, the high



Fig. 4. External appearances of *A. elata* shoot packaged in PET, PP+PET, PP+PVC, and PP+F during storage at 2°C for up to 10 days. The overall marketability of the shoot in PP+PVC packaging highly decreased during storage because of wilting with slight fungal development; however, the shoot in PP+PET packaging shill considered marketable based on the lowest dehydration and occurrence of physiological disorder.

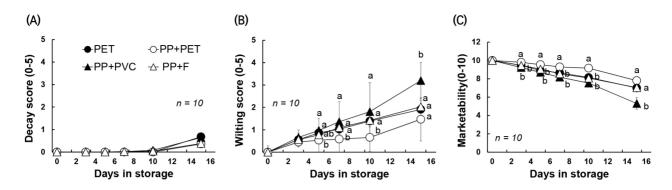


Fig. 5. Physiological disorders, including decay (A) and wilting (B), and overall marketability (C) of *A. elata* shoot packaged in PET, PP+PET, PP+PVC, and PP+F during storage at 2°C for 15 days. The incidence rate was calculated from percentage of damaged portion among the total area of the shoot, and the score of decay and wilting incidence were evaluated on a five-point scale as 0=0%, 1=1-10%, 2=11-25%, 3=26-50%, 4=51-75%, and 5=76-100% on the plant corresponding affected area. Overall marketability was calculated followed as: 10-(sum of decay and wilting scores). Values represent the mean±standard errors of replicates (n=10).

incidence of wilting rate in the PP+PVC packaging may have been influenced by rapid water loss during the storage period. The *A. elata* shoots packaged in PP+PET may have performed better (with respect to being resistant to physiological disorders) because of the relatively persistent water content during storage. Consequentially, the *A. elata* shoots in the PP+PVC packaging had lower marketability during storage, and the main factor causing marketability degradation was wilting incidence. Notably, in this study, the overall shelflife of *A. elata* shoots packaged in PET, PP+PET, PP +PVC, and PP+F was considered until 7, 10, 5, and 7 days in storage at 2°C, respectively, based on the marketability score 8-point (Fig. 5(C)).

3.4. Comparison of postharvest quality of A. elata with respect to the packaging methods

A heatmap provided the overall responses of postharvest qualities in *A. elata* shoots, with respect to the different packaging methods (Fig. 6). In the figure, the color gradient from red to blue represents a transition from high (3.723) to low levels (-4.008) of the normalized responses. The normalized response of the heatmap directly corresponds to the results

of individual parameters in the shoots packaged in the four treatments in Figs. 1, 2, 3, and 5.

Compared to PP+PET, the heatmap results of the PP+PVC indicated that the A. elata shoots had relatively low storability, based on the increase on dehydration rate and wilting incidence and the decline in the firmness and greenness of the shoots during storage (Fig. 6). These data indicate that the combination of PP and PET has a positive effect on maintaining the freshness of A. elata, which could be due to either the different water vapour transfer rate or O₂ and CO₂ permeabilities between PET and PVC (Sahoo et al., 2015a). Furthermore, Pearson's correlation coefficient analysis was performed to elucidate the contribution of individual parameters to the other parameters (Fig. 7). Red and blue colors demonstrated positive and negative correlations between the individual indexes. Notable, the deterioration of the A. elata shoots was strongly correlated with changes in weight loss, skin color, and physiological disorders in all package methods. However, the number of significant correlations between parameters in PP+PET was lower than in the other packaging methods, suggesting that the extent of changes in the quality of A. elata shoots is

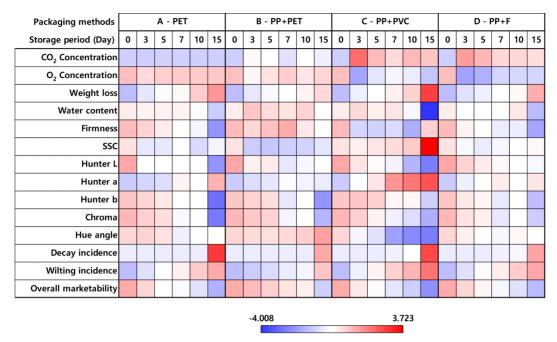


Fig. 6. Heatmap of postharvest qualities from *A. elata* shoot packaged in PET, PP+PET, PP+PVC, and PP+F during storage at 2°C for 15 days. The level of storability corresponds to the color scale. A color gradient from blue to red represents a low level to high level of the normalized responses.

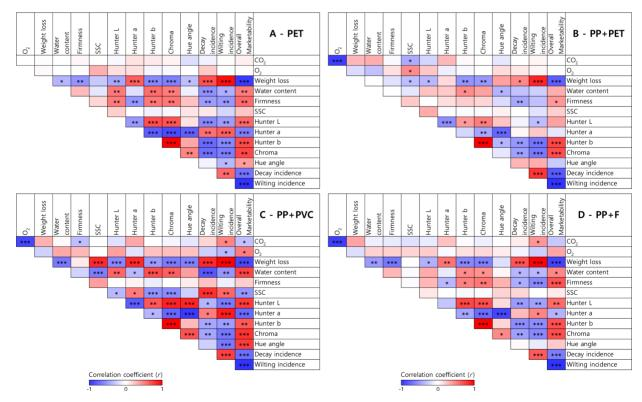


Fig. 7. Pearson correlation coefficient (*r*) matrix from the postharvest qualities of *A. elata* shoot packaged in PET, PP+PET, PP+PVC, and PP+F during storage at 2°C for 15 days. Blue and red colors indicate negative and positive correlations between individual parameters. Asterisks (*, **, and ***) indicate statistically significant correlations at p(0.05, 0.01, and 0.001, respectively.

weaker compared to the other packaging methods. Meanwhile, the SSC of the shoots were negatively linked with the overall marketability in the PP+PVC packaging; however, the SSC and the overall marketability in other packaging methods were not correlated. The increase in the SSC during storage in the PP+PVC packaging was mainly correlated with weight loss and water content. These results suggest that PP+PVC packaging allows a relatively vigorous physiological process of harvested *A. elata* shoots compared to the other packaging methods and that plastic materials with relatively lower water vapour transfer rate and gas permeability, such as PET, may be suitable for packaging *A. elata* shoots after harvest.

4. Conclusions

In this study, we analyzed the physicochemical changes in *A. elata* shoots packaged in different packaging materials that occurred over a storage period of 15 days. The PP+PET packaging resulted in significant weight reduction and physiological disorders during the storage period, compared with other packaging methods. Our results suggest that, over the course of 15 days and at a controlled temperature 2°C, among all the packaging methods analyzed in our study, the PP+PET packaging was the most effective in decreasing the deterioration of *A. elata* and maintaining its marketability.

Acknowledgements

This work was supported by a grant from National Institute of Forest Science (Grant number FP0802-2017-04 and FP0802-2022-02).

Conflict of interests

The authors declare no potential conflicts of interest.

Author contributions

Conceptualization: Kim Y, Han N, Eo HJ. Methodology: Kim Y, Han N, Park H, Lee U. Formal analysis: Kim Y, Eo HJ. Validation: Kim Y, Han N. Writing – original draft: Han N. Writing – review & editing: Kim Y, Eo HJ.

Ethics approval

This article does not require IRB/IACUC approval because there are no human and animal participants.

ORCID

Yonghyun Kim (First author) https://orcid.org/0000-0003-2992-7507 Narae Han (First author) https://orcid.org/0000-0001-6613-4798 Hyowon Park https://orcid.org/0000-0002-6375-389X Uk Lee https://orcid.org/0000-0003-1934-4455 Hyun Ji Eo (Corresponding author) https://orcid.org/0000-0001-7121-424X

References

- Barth M, Kerbel E, Perry A, Schmidt S. Modified atmosphere packaging affects ascorbic acid, enzyme activity and market quality of broccoli. J Food Sci, 58, 140-143 (1993)
- Ben-Yehoshua S, Shapiro B, Chen ZE, Lurie S. Mode of action of plastic film in extending life of lemon and bell pepper fruits by alleviation of water stress. Plant Physiol, 73, 87-93 (1983)
- Boerzhijin S, Makino Y, Hirai MY, Sotome I, Yoshimura M. Effect of perforation-mediated modified atmosphere packaging on the quality and bioactive compounds of soft kale (*Brassica oleracea* L. convar. *acephala* (DC) *Alef.* var. *sabellica* L.) during storage. Food Packag Shelf Life, 23, 100427 (2020)

- Chandra D, Kim JG, Kim YP. Changes in microbial population and quality of microgreens treated with different sanitizers and packaging films. Hort Environ Biotechnol, 53, 32-40 (2012)
- Fang Y, Wakisaka M. A review on the modified atmosphere preservation of fruits and vegetables with cutting-edge technologies. Agriculture, 11, 992 (2021)
- Gao Z, Khalid M, Jan F, Jiang X, Yu X. Effects of light-regulation and intensity on the growth, physiological and biochemical properties of *Aralia elata* (miq.) seedlings. S Afr J Bot, 121, 456-462 (2019)
- Han N, Park H, Kim CW, Kim MS, Lee U. Physicochemical quality of hardy kiwifruit (*Actinidia arguta* L. cv. Cheongsan) during ripening is influenced by harvest maturity. Forest Science and Technology, 15, 187-191 (2019)
- Holcroft D. Water relations in harvested fresh produce. PEF White Paper, 16 (2015)
- Karabulut I, Topcu A, Duran A, Turan S, Ozturk B. Effect of hot air drying and sun drying on color values and β -carotene content of apricot (*Prunus armenica* L.). LWT-Food Sci Technol, 40, 753-758 (2007)
- Kim CW, Han N, Park H, Lee U. Comparison of postharvest quality of three hardy kiwifruit cultivars during shelf life and cold storage. Hortic Sci Technol, 38, 228-230 (2020)
- Lee SW, Lee JH. Anti-inflammatory and antihelicobacter effects of the *Aralia elata* hotwater extract. Korean J Food Preserv, 28, 279-287 (2021)
- Opara UL, Mditshwa A. A review on the role of packaging in securing food system: Adding value to food products and reducing losses and waste. Afr J Agric Res, 8, 2621-2630 (2013)
- Sahoo NR, Bal LM, Pal US, Sahoo D. Effect of packaging conditions on quality and shelf-life

of fresh pointed gourd (*Trichosanthes dioica* Roxb.) during storage. Food Packag Shelf Life, 5, 56-62 (2015a)

- Sahoo NR, Panda MK, Bal LM, Pal US, Sahoo D. Comparative study of MAP and shrink wrap packaging techniques for shelf life extension of fresh guava. Sci Hortic, 182, 1-7 (2015b)
- Sandhya. Modified atmosphere packaging of fresh produce: Current status and futures needs. LWT-Food Sci Technol, 43, 381-392 (2010)
- Seong YH. Inhibitory effect of an ethanol extract mixture of *Aralia elata* leaf, *Chaenomeles sinensis* fruit and Glycyrrhizae radix on A β (25– 35)-induced memory impairment. J Biomed Transl Res, 22, 78-84 (2021)
- Sun YC, Xue J, Wang QH, Wang ZB, Kuang HX. GC-MS analysis of essential oil from the leaves of *Aralia elata*. Chem Nat Compd, 52, 734-736 (2106)
- Wang W, Yao GD, Shang XY, Gao JC, Zhang Y, Song SJ. Eclalbasaponin I from *Aralia elata* (Miq.) Seem. reduces oxidative stress-induced neural cell death by autophagy activation. Biomed Pharmacother, 97, 152-161 (2108)
- Wei H, Chen G, Chen X, Zhao H. Geographical distribution of *Aralia elata* characteristics correlated with topography and forest structure in Heilongjiang and Jilin provinces, Northeast China. J Fory Res, 32, 1115-1125 (2021)
- Wei H, Zhao H, Chen X, He X. Secondary metabolites, carbohydrate accumulation, and nutrient uptake in *Aralia elata* (Miq.) Seem seedlings exposed to shoot cutting and different LED spectra. Acta Physiol Plant, 42, 1-15 (2020)
- Yamauchi N. Postharvest chlorophyll degradation and oxidative stress. In: Abiotic Stress Biology in Horticultural Plants. Springer, p 101-113 (2015)